

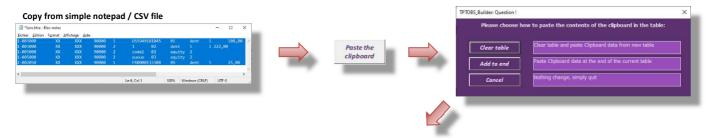
Visibility Interface Interface On large screen allows to see all data on a single screen
Edit directly in the cells for small correction
Copy/Paste data button from another sheet or text document for fast filling

6. Full data table

Zoomed out view of the whole TPTOBS data table




High visibility on large screens





	ID				Security (common)										Other Security Code Information				
						ecurity ID		Debt / Equity					Q:Up	Security ID		Issuer ID			
LineID	ltem		Currency		Code Type	Code	Hold Security Type	Debt Equity	Quotation type	Nominal Amount	Nominal Currency	Number Of Units	Reported Amount	Name	Currency	Country	Sector	Security Type	
Edit line	1-003000	XX	XXX	90000	1	US5949181045	01	Debt	1	100,00	AED		288,00						
Edit line	1-003000	XX	XXX	90000	2	1	02	Debt	1	1 222,00	AFN		12,00	999	AFN	AE	12300	F.3	
Edit line	1-005000	XX	XXX	90000	2	code1	02	Equity	2			10,00	188,00	name1	AED	AG	21000	F.512	
Edit line	1-005000	XX	XXX	90000	2	ououo	03	Equity	2			1,00	12,00	999	AFN	AE	12300	F.519	
Edit line	2-002050	XX	XXX	90000	1	FR0000133308	05	Debt	4	25,00	EUR		500,00						
Add a line																			

7. Contextual help & reminders

Interface Interface Short help or summary displayed for each value area
Available in English or French - Can be deactivated in the admin menu







10. Admin functions

Options
Back up
Entities
Quick-Update
Consolidation
Interface

Allow to configure various options for the users or administrator

Perform a backup for each report's generation, specific location, automated sorting

Simplify the management of the reported entities (DSE code, entity's name, short name)

Set the Quick-Update date file structure & options Allow to add or remove a currency or country code

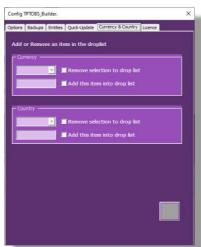
Displays licence information













11. Help contact info

Support

Need help? 1 click contact info window

